

RoHS Compliant

Datasheet of SAW Duplexer 1814 Band13+Band14 Unbalanced NS07 Band Care

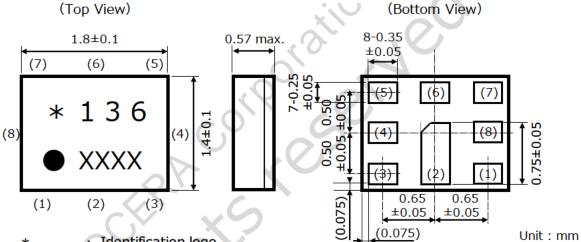
KYOCERA Part No.: SD18 0782T8UUA1



Rating

Items	Rating	Unit	Note
Operating Temperature Range	-20 to +90	deg.C	
Storage Temperature Range	-40 to +90	deg.C	
Max Input Power (Tx port)	+30	dBm	5,000hours, Ta=50deg.C, CW
Tx Port Nominal Impedance	50	ohm	Unbalance
Ant. Port Nominal Impedance	50//15nH	ohm	Unbalance
Rx Port Nominal Impedance	50+4.7nH	ohm	Unbalance

Dimensions



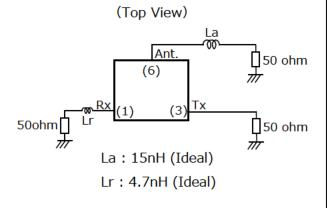
* : Identification logo
136 : Identification no.
◆ : Index mark of pin 1
XXXX : Production code

Pin No.	Function			
(1)	Rx			
(3)	Tx			
(6)	Ant.			
Others	GND			

Recommendable Land Pattern

(Top View) 8-0.35 (77) (6) (5) (1) (2) (3) (3)

Measurement Circuit



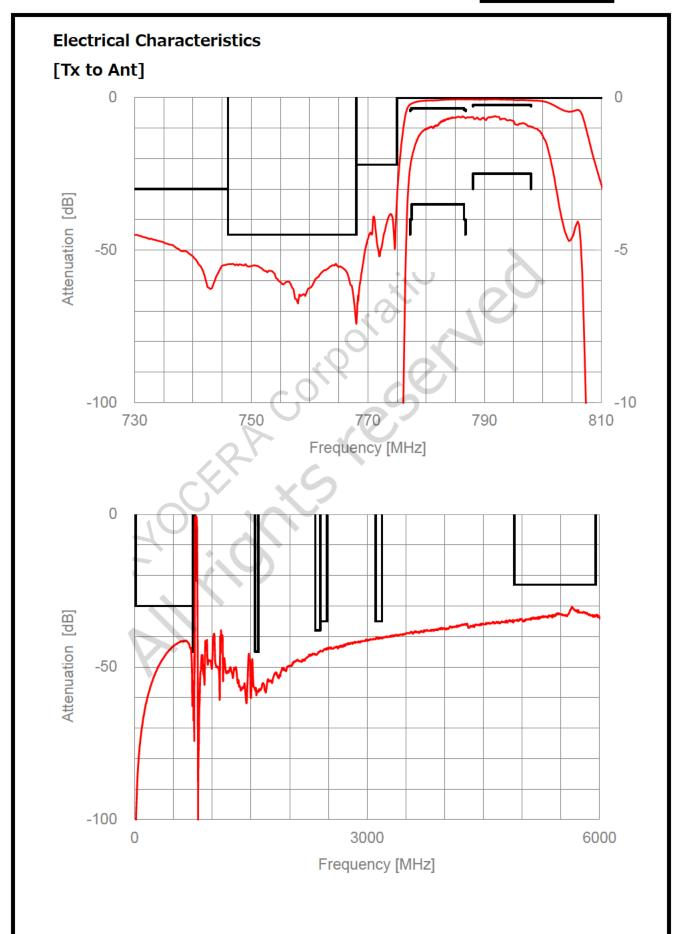


Electrical Characteristics

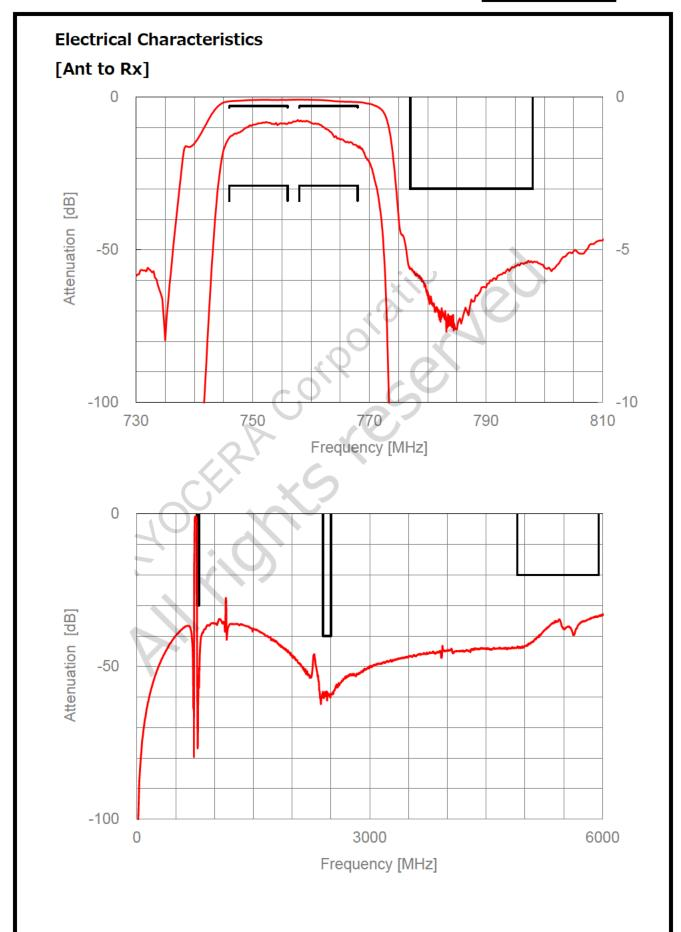
ITEMS		Frequency (MHz)		Characteristics			Unit	Notes		
				min.	typ.	max.				
Tx to Ant	Tx to Ant Insertion loss VSWR Tx		777.5	to	786.5	-	2.0	3.5	dB	Band13
			788	to	798	-	1.0	2.5	dB	Band14
			777.25	to	786.75	-	2.3	4.0	dB	
			777.5	to	798	-	1.4	2.1	ı	
		Ant	777.5	to	798	-	1.4	2.1	ı	
	Absolute attenuation		10	to	746	30	41	-	dB	
			746	to	768	45	54	-	dB	Rx
			768	to	775	22 *	32 *	-	dB	NS07 Relative to IL(dBint*)
		1554	to	1596	43	57	-	dB	2fTx	
			2331	to	2394	38	45	-	dB	3fTx
			2400	to	2484	35	43	-	dB	ISM
			3108	to	3192	35	40) -	dB	4fTx
		4900	to	5950	23	30	-	dΒ	ISM 5G	
Ant to Rx Insertion loss		746	to	756	-	1.3	2.9	dB	Band13	
				to	768	-	4.6	2.9	dB	Band14
	VSWR	Rx	746	to	756	(1.8	2.2	1	
		Ant	746	to	756		1.7	2.1	ı	
	Absolute		777	to	787	30	54		dB	Tx
attenuatio		on	2400	to	2500	40	58	() -	dB	ISM 2.4G
				to	5950	20	34	-	dB	ISM 5G
Tx to Rx	Isolation		746	to	768	53	56	-	dB	
Isolation	solation		777	to	798	52	55	-	dB	

*dBint : Integrated to LTE Modulation (4.5MHz)

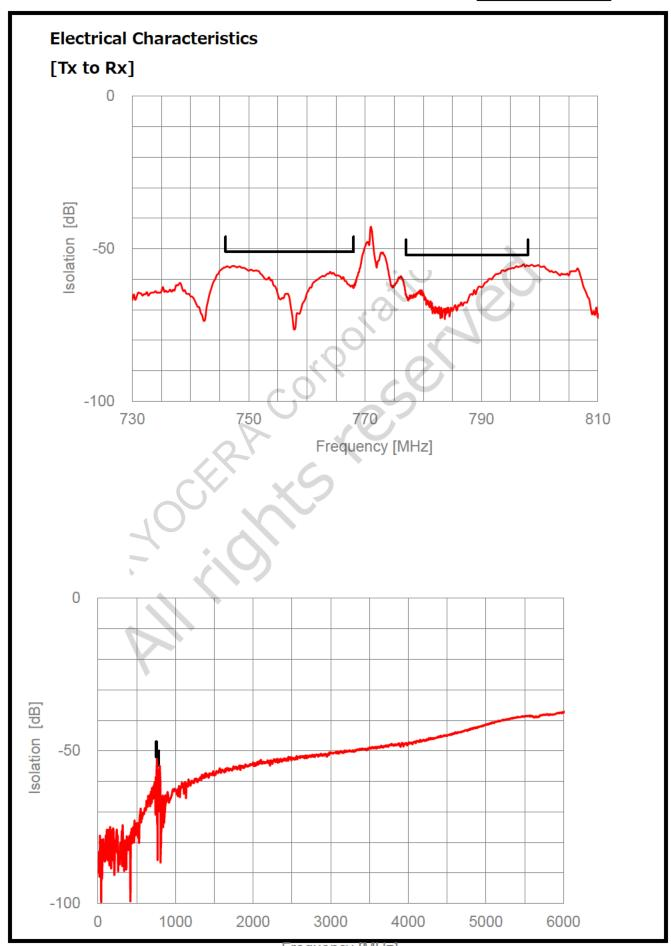








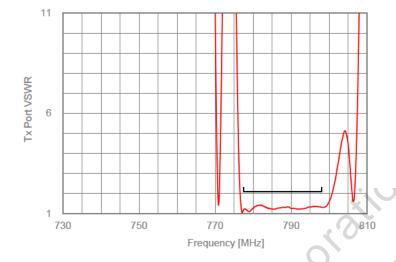


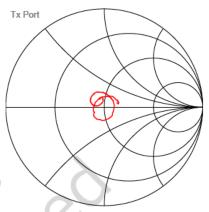


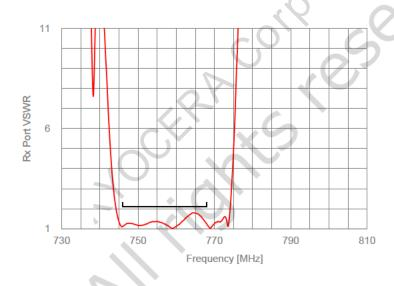
Frequency [MHz] KYOCERA Corporation

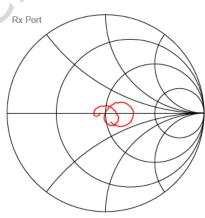


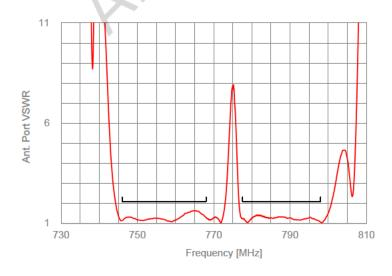
Electrical Characteristics

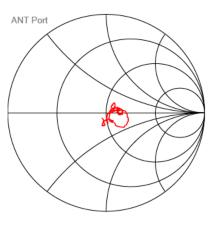








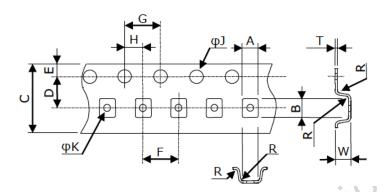






Tape & Reel Specification

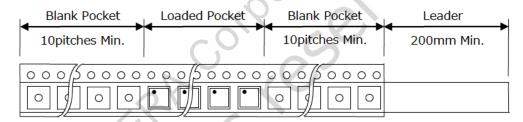
[Tape]



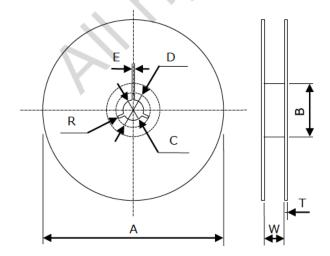
	Unit : mm
Part	Dimension
Α	1.7±0.1
В	2.05±0.10
С	8.0±0.2
D	3.50±0.05
E	1.75±0.10
F	4.0±0.1
G	4.0±0.1
Ξ	2.00±0.05
φЈ	1.5+0.1/-0
φK	0.80±0.05
R	0.2 Max
W	0.7±0.1
T	0 20±0.05

W: Dimension is depth of pockets.

Pulling Direction —



[Reel]





Notice

- 1. Characteristics described in this datasheet are for references specifications shall be based on written documents agreed by each party.
- 2. Contents in this datasheet are subject to change without notice. It is recommended to confirm the latest information at the time of usage. Also, this datasheet is revised once a year. We may not be able to accept requests based on old datasheets.
- 3. Products in this datasheet are intended to be used in general electronic equipment such as office equipment, audio and visual equipment, communication equipment, measurement instrument and home appliances. It is absolutely recommended to consult with our sales representatives in advance upon planning to use our products in applications which require extremely high quality and reliability such as aircraft and aerospace equipment, traffic systems, safety systems, power plant and medical equipment including life maintenance systems.
- 4. Even though we strive for improvements of quality and reliability of products, it is requested to design with enough safety margin in equipment or systems in order not to threaten human lives directly or damage human bodies or properties by an accidental result of products.
- 5. It is requested to design based on guaranteed specifications for such as maximum ratings, operating voltage and operating temperature. It is not the scope o our guarantee for unsatisfactory results due to misuse or inadequate usage of products in the datasheet.
- 6. Operation summaries and circuit examples in this datasheet are intended to explain typical operation and usage of the product. It is recommended to perform circuit and assembly design considering surrounding conditions upon using products in this datasheet.
- 7. Technical information described in this datasheet is meant to explain typical operations and applications of products, and it is not intended to guarantee or license intellectual properties or other industrial rights of the third party or Kyocera.
- 8. Trademarks, logos and brand names used in this datasheet are owned by Kyocera or the corresponding third party.
- 9. Certain products in this datasheet are subject to the Foreign Exchange and Foreign Trade Control Act of Japan, and require the license from Japanese Government upon exporting the restricted products and technical information under the law. Besides, it is requested not to use products and technical information in the datasheet for the development and/or manufacture of weapons of mass destruction or other conventional weapons, nor to provide them to any third party with the possibility of having such purposes.
- 10. It is prohibited to reprint and reproduce a part or whole of this datasheet without permission.