

RoHS Compliant

Datasheet of SAW Duplexer 1612 Band13 Unbalanced

~ Public Safety Band(NS07) Compliance Type ~

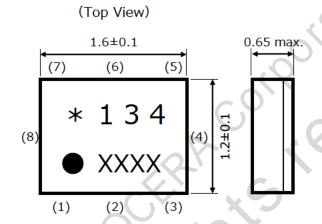
KYOCERA Part No.: SD16-0782R8UUB1



Rating

Items	Rating	Unit	Note		
Operating Temperature Range	-20 to +90	deg.C			
Storage Temperature Range	-40 to +90	deg.C			
	+31	dBm	5,000hours, Ta=50deg.C, CW		
Max Input Power (Tx port)	+30	dBm	5,000hours, Ta=50deg.C, DFT-s-OFDM		
	+28.5	dBm	5,000hours, Ta=50deg.C, CP-OFDM		
Tx Port Nominal Impedance	50	ohm	Unbalance		
Ant. Port Nominal Impedance	50+11nH//3.3pF	ohm	Unbalance		
Rx Port Nominal Impedance	50	ohm	Unbalance		

Dimensions



0.56

 ± 0.05

(Bottom View)

Unit: mm

* : Identification logo
134 : Identification no.
• : Index mark of pin 1

XXXX : Production code

Pin No.	Function			
(1)	Rx			
(3)	Tx			
(6)	Ant.			
Others	GND			

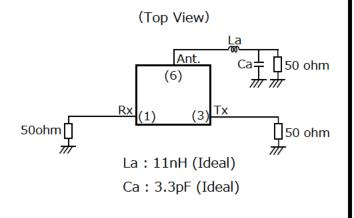
0.56

 ± 0.05

Recommendable Land Pattern

(Top View) (Top View) (1) (3) (3) (3) (3) (3)

Measurement Circuit



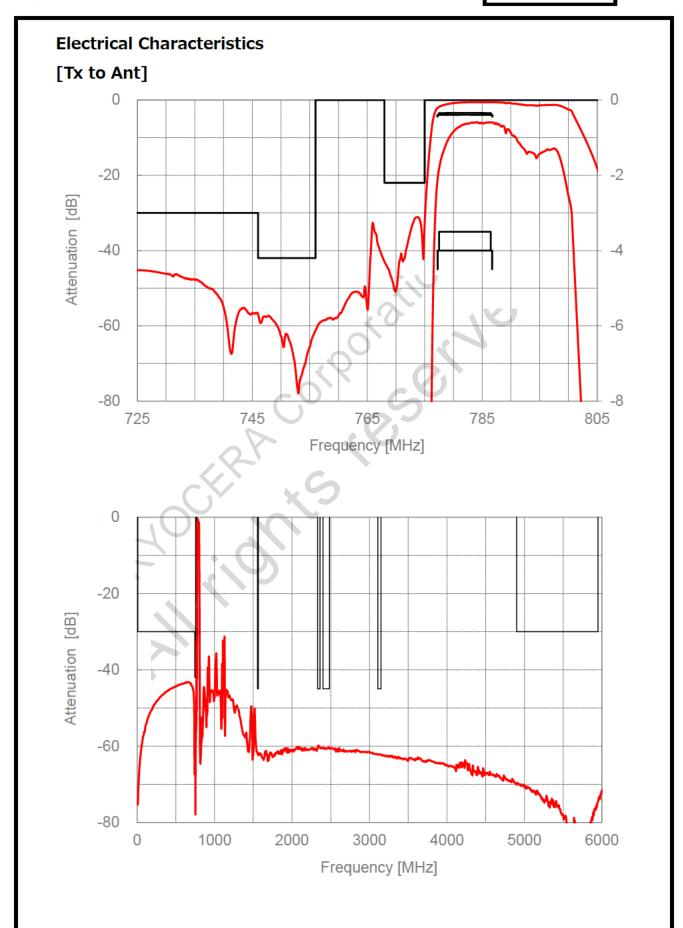


Electrical Characteristics

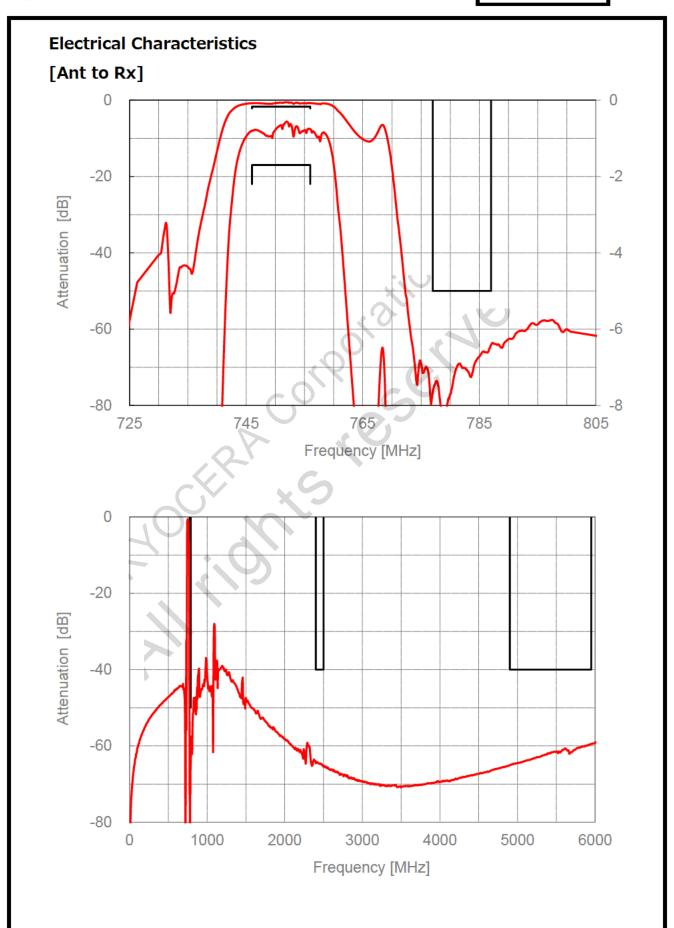
ltems		Frequency Range (MHz)		Characteristics			Unit	Notes		
						min.	typ.	max.		
Tx to Ant Insertion loss		777.5	-	786.5	-	1.8	3.5	dB		
		777.25	-	786.75	-	2.1	4.0	dB		
	VSWR	Tx	777.5	-	786.5	-	1.2	2.1	1	
		Ant	777.5	-	786.5	-	1.3	2.1	-	
	Attenuation		10	-	746	30	43	-	dB	
			746	_	756	42	57	-	dB	Rx
			768	_	775	22 *	31 *	_	dB	NS07 Relative to IL(dBint*)
			1554	-	1565	45	62	-	dB	2fTx
			2331	_	2361	45	60	-	dB	3fTx
			2400	-	2484	45	60	-\ \	dB	ISM
			3108	_	3148	45	62		dB	4fTx
		4900	-	5950	30	69	-	dB	ISM 5G	
Ant to Rx	Insertion loss		746	-	756	-	1.0	1.7	dB	
	VSWR	Rx	746		756	-	1.4	2.1	1	
		Ant	746		756		1.5	2.1	ı	
Attenuation		777	-	787	50	64	-	dB	Tx	
		2400	_	2500	40	64	-	dB	ISM 2.4G	
			4900	-	5950	40	59	-	dB	ISM 5G
Tx to Rx	Isolation		746	-	756	52	57	-	dB	
			777	-	787	58	64	-	dB	

*dBint : Integrated to LTE Modulation (4.5MHz)

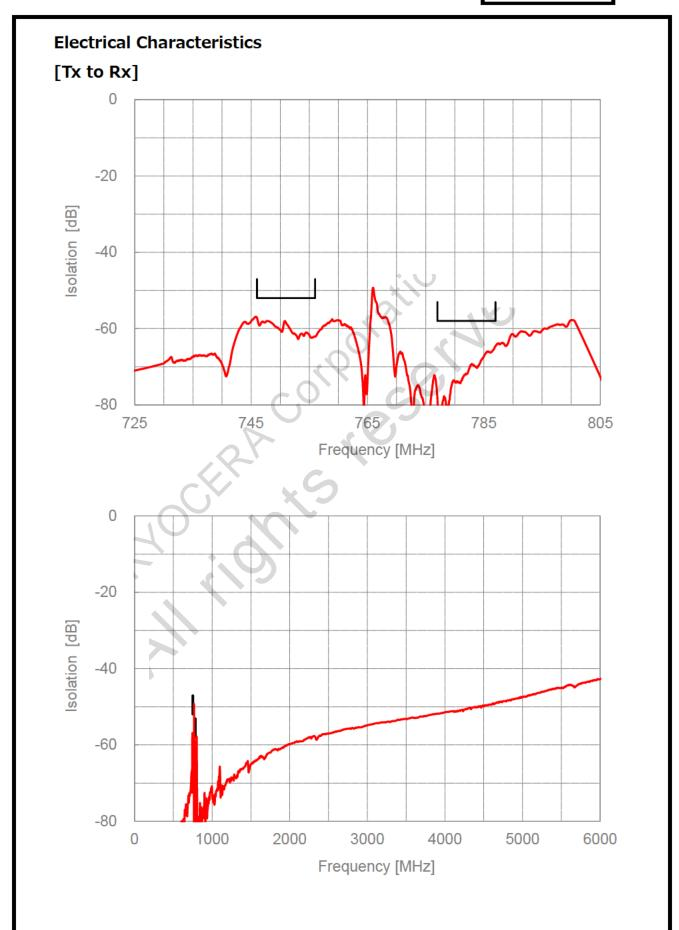






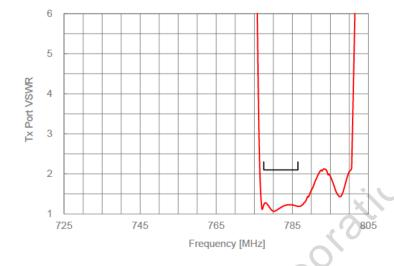


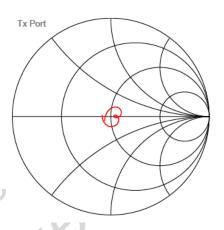


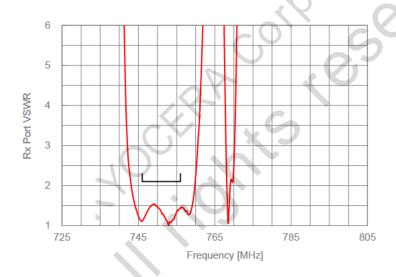


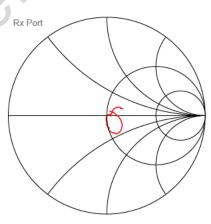


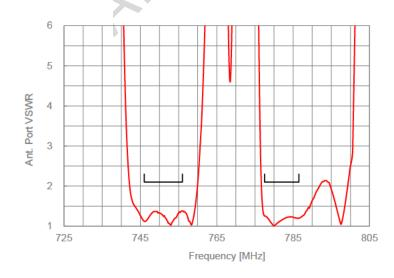
Electrical Characteristics

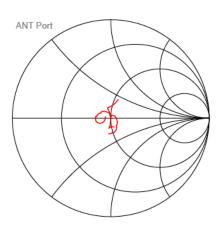








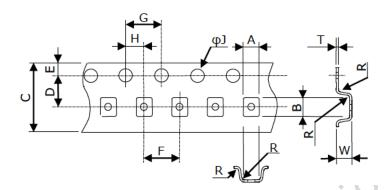






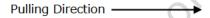
Tape & Reel Specification

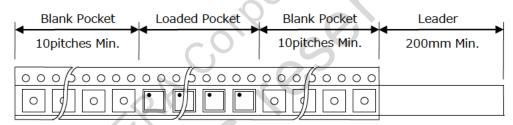
[Tape]



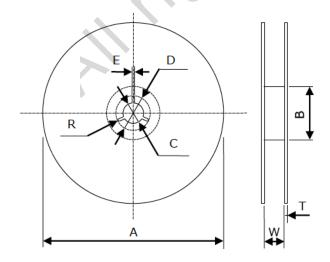
	Unit : mm
Part	Dimension
Α	1.37±0.10
В	1.80±0.10
С	8.0±0.2
D	3.50±0.05
Е	1.75±0.10
F	4.0±0.1
G	4.0±0.1
Н	2.00±0.05
φЈ	1.5+0.1/-0
R	0.2 Max
W	0.8±0.2
Т	0.20±0.05

W: Dimension is depth of pockets.





[Reel]



Unit:mm

Part Dimension

A 330 ± 2

B 100 ± 2

C 13.0 ± 0.2

D 21.0 ± 0.8

E 2.0 ± 0.5

R 1

W 9.5 ± 1.0

T 2.0 ± 0.2

8/8



Notice

- 1. Characteristics described in this datasheet are for references specifications shall be based on written documents agreed by each party.
- 2. Contents in this datasheet are subject to change without notice. It is recommended to confirm the latest information at the time of usage. Also, this datasheet is revised once a year. We may not be able to accept requests based on old datasheets.
- 3. Products in this datasheet are intended to be used in general electronic equipment such as office equipment, audio and visual equipment, communication equipment, measurement instrument and home appliances. It is absolutely recommended to consult with our sales representatives in advance upon planning to use our products in applications which require extremely high quality and reliability such as aircraft and aerospace equipment, traffic systems, safety systems, power plant and medical equipment including life maintenance systems.
- 4. Even though we strive for improvements of quality and reliability of products, it is requested to design with enough safety margin in equipment or systems in order not to threaten human lives directly or damage human bodies or properties by an accidental result of products.
- 5. It is requested to design based on guaranteed specifications for such as maximum ratings, operating voltage and operating temperature. It is not the scope of our guarantee for unsatisfactory results due to misuse or inadequate usage of products in the datasheet.
- 6. Operation summaries and circuit examples in this datasheet are intended to explain typical operation and usage of the product. It is recommended to perform circuit and assembly design considering surrounding conditions upon using products in this datasheet.
- 7. Technical information described in this datasheet is meant to explain typical operations and applications of products, and it is not intended to guarantee or license intellectual properties or other industrial rights of the third party or Kyocera.
- 8. Trademarks, logos and brand names used in this datasheet are owned by Kyocera or the corresponding third party.
- 9. Certain products in this datasheet are subject to the Foreign Exchange and Foreign Trade Control Act of Japan, and require the license from Japanese Government upon exporting the restricted products and technical information under the law. Besides, it is requested not to use products and technical information in the datasheet for the development and/or manufacture of weapons of mass destruction or other conventional weapons, nor to provide them to any third party with the possibility of having such purposes.
- 10. It is prohibited to reprint and reproduce a part or whole of this datasheet without permission.